# **Feelings**

Lesson 1 Legfn



Look and match.





happy





cold







hungry





Look and cross out. Then write.



samd



 $h\;a\;d\;p\;p\;y$ 

csold




hungrye






thirstly

Look, read, and circle.



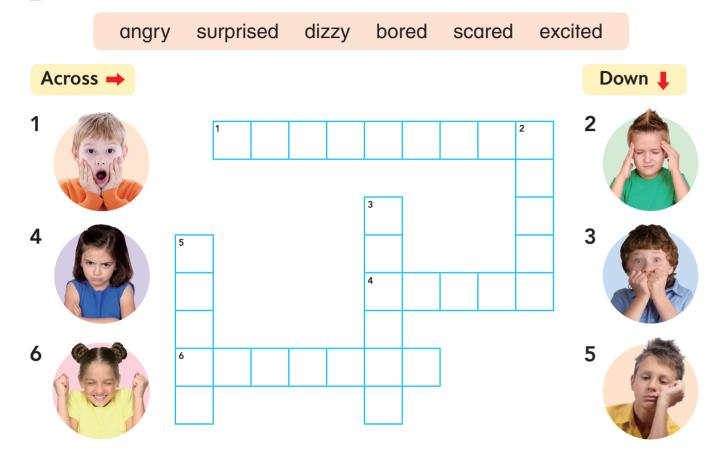
- 1 She's thirsty / hungry.
- 2 He isn't happy / sad .
- 3 He's cold / hot.
- 4 She isn't sad / happy.

Look and follow the paths. Then write.




### Lesson 2 Legfn More

#### A Look and write.



**B** Look, read, and circle.

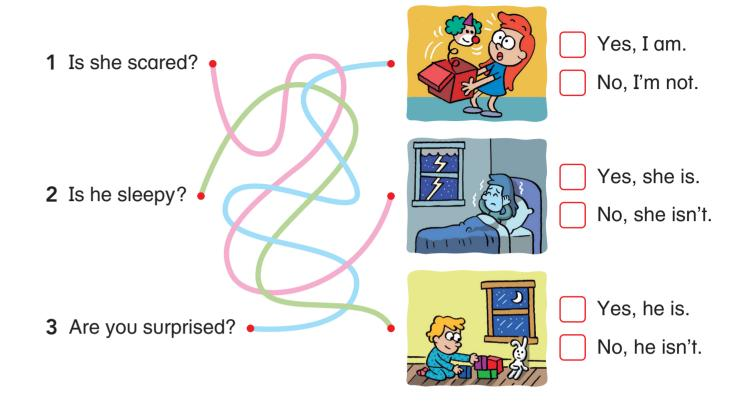


- 1 She's surprised. He's sleepy.
- 2 She's bored. He's

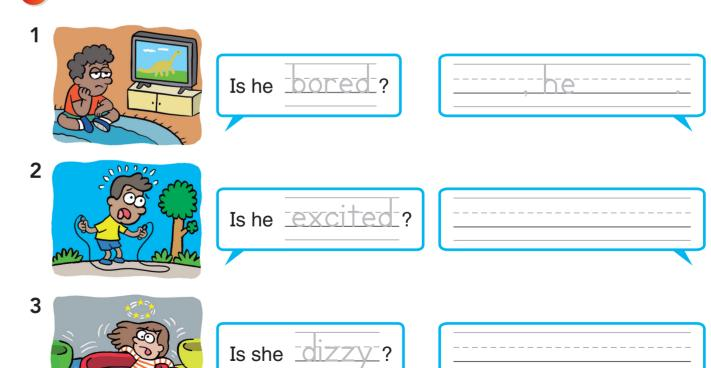
- 3 He's scared. She's tired.
- 4 He's excited. She's dizzy.

angry.

Read and follow the paths. Then check  $\checkmark$ .



Look and write.




## Lesson 3 Stofy

A Read and write the numbers.



- 1 I'm dizzy.
- 2 Are you OK?
- 4 I'm scared!
- 5 Are you happy now?
- 3 He's excited.
- 6 No, I'm not.














Look, read, and circle.



ľm

bored. excited.



ľm

scared. happy.

C Look and write.



Is she diz



Is he scared



Look and number in order.







Daily English!

I think so. 2





#### Lesson 4 CLIL





sunshine night tree fire cloud



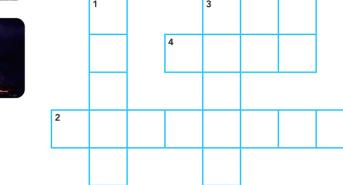
#### Across →



2







**B** Look, read, and circle.



Green / Yellow is like fire / trees .



Red / Black is like the night / sunshine.



Yellow / Black is like trees / sunshine.



Green / Gray is like clouds / fire.

C Look, read, and match.



When Jack sees gray, •

• she feels scared.



When Jane sees black, •

• he feels calm.



When Emma sees red, •

• he feels sad.



When Sean sees green, •

• she feels warm.

D Look and trace. Then draw and write how colors make you feel.





When I see \_\_\_\_\_, I feel \_\_\_\_\_